BOARD OF COOPERATIVE EDUCATIONAL SERVICES

PEPOKI CARD



2017-2018

Nassau BOCES

Nassau BOCES

Board of Cooperative Educational Services 2017-2018 Report Card

Table of Contents

]	Page
Component/Non-Component		ii
Indicators of BOCES Performance		
	••	1-3
Alternative Education	•	4-6
	•••	7
	••••	7
Special Education		
	•	8
	••••	9-11
Professional D		12
Technology Servi		13
School Library Syst		14
2017-2018		15

Prior editions of the BOCES Report Card included other data representing information on component districts.

The following data were not included in this report.

- 3 State Testing Program for All Component Districts
- 3 Graduation Results

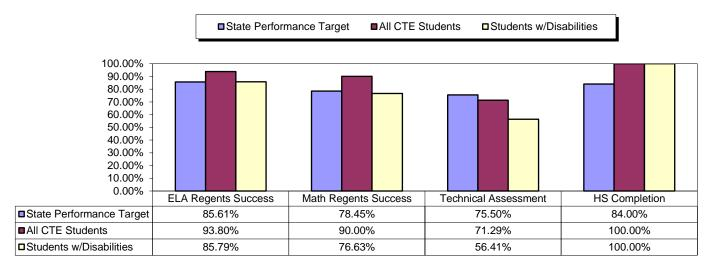
Nassau BOCES 2890

Component Districts

Baldwin UFSD
Bellmore UFSD
Bellmore-Merrick CSD
Bethpage UFSD
Carle Place UFSD
East Meadow UFSD
East Rockaway UFSD
East Williston UFSD
Elmont

CTE Student Performance on Perkins Indicators Who Left School in 2017

Data Source: SIRS



Status of Career and Technical Education (CTE) Students 2017 Placement Outcomes

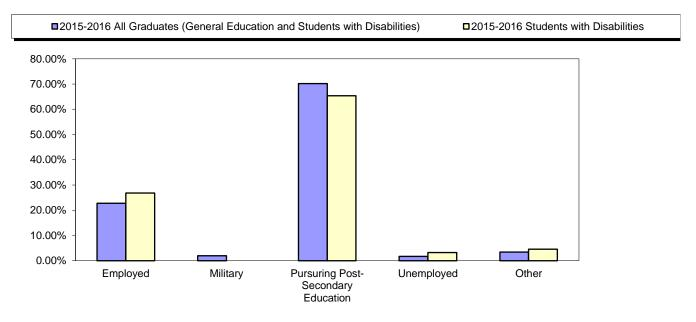
BOCES Surveys CTE concentrators six months after they last attended their CTE program to determine if they are employed or continuing their education. Data Source: CTE Placement Report

http://www.p12.nysed.gov/cte/perkins4/docs/2018-19PerkinsReportCards052118.pdf

http://www.p12.nysed.gov/cte/perkins4/docs/2018-19PerkinsReportCards510nly.pdf

Total Placement

This BOCES	State Target
94.87%	92.0 %



General Education Development Leading to (GED) For CTE Students Age 16-18 2017-2018

The GED Test Battery is a national examination that is available to adults who did not graduate from high school or whose diplomas may not be recognized by New York State. In New York State, the GED Tests are offered in English, French and Spanish.

Grades 9-12 Programs Leading GED


Number of students who:

Alternative Education

Adult Career and Technical Education (CTE)

Adult CTE programs enhance academic and workplace skills and enable participants to gain employment or career advancement. *Data Source: ASISTS*

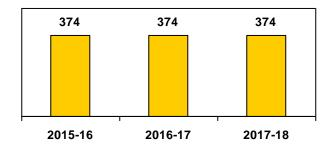
	This	s BOCES	BOCES Statewide
	Count	Percentage	Average
All CTE Pro	grams		
Enrolled during 2016-17	1295		
Continuing Enrollment after 2016-17	500	38.6%	14.60%
Completed or Left During 2016-17	795	61.4%	84.91%
Left Prior to Completion During 2016-17	69	8.7%	13.58%
Completed by the End of 2016-17	726	91.3%	83.36%
Completed or Left During 2016-17 and Status Known	80	10.1%	•

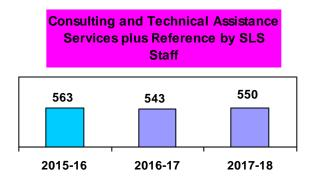


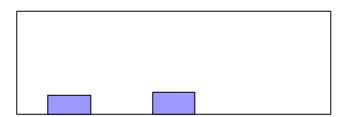
School Library Systems (SLS)

School Library Systems are state-aided programs set forth in Education Law and regulations of the Commissioner of Education. Each BOCES acts as the educational agency that sponsors the program to provide vital library and information resources to public and nonpublic schools. Each system operates under an approved long range plan of service. Some of the key functions of SLS are: to provide leadership and training through professional development activities; enrich the NYS Learning Standards by providing information literacy awareness and skills; facilitate resource-sharing among its member school libraries; promote advances in technology for information storage and retrieval; focus on cooperative collection development of member school library materials; address the information needs of special client groups; and participate in regional library issues with the public, academic, special and other school libraries. Students, teachers and administrators in each BOCES service area benefit from the programs and services of the school library system. *Data Source: SLS Annual Report*

Number of Library Media Centers







2017-2018 Expenses

Data Source: SA111, schedule 2A